

DT20T Standard Series TRIACS SILICON BIDIRECTIONAL THYRISTORS

General description

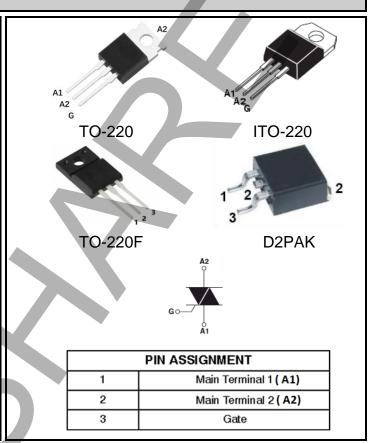
These products TRAICs are insulated packages for third quadrant, DT20T Series TRIACs are high temperature & commutation performance without snubber circuit. It can be controlled by phase angle trigger or on/off trigger.

FEATURES

- Passivated die for reliability and uniformity
- Three-quadrant triggering Triac
- Over 800V VDRM/VRRM
- 125°C operation temperature.
- Without snubber circuit.
- "Green" molding compound, UL flammability classification 94V-0, (No Br. Sb. Cl)
- Lead free in RoHS II 2015/863/EU compliant
- Moisture sensitivity meets industry standard IPC/JEDEC J-STD-020

APPLICATIONS

- General purpose AC switch control
- Control loads in Motor, Fan, and Pump.
- · Heater. Wash Machine
- Power Tool
- Inrush current limiting circuits



DT20T Standard Series TRIACs

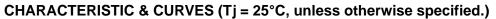
ELECTRICAL CHARACTERISTICS (Tj = 25°C, unless otherwise specified.)

Absolute Ratings

PARAMETER	SYMBOL	VALUE	UNIT
Peak repetitive off-state voltage (Tj = -40 to 125°C, Full sine wave, 50 to 60 Hz; Gate open) (Note 1)	V _{DRM} V _{RRM}	800	V
On-stage RMS current (Full sine wave, $T_C = 110^{\circ}C$)	I _{T(RMS)}	20	А
Peak non-repetitive surge current (one full cycle 60 Hz, Tj = 25°C)	Ітѕм	160	А
Circuit fusing consideration (t = 8.3ms)	I ² T	106	A ² S
Operating junction temperature range	Tj	-40 to +125	°C
Storage temperature range	T _{STG}	-40 to +150	°C
Note:		Version 02, Oct-20	020

(1) V_{DRM} and V_{RRM} for all types can be applied on a continuous basis. Blocking voltages shall not be tested with a constant current source such that the voltage ratings of the devices are exceeded.

http://www.doeshare.net Page 1 of 8





Thermal Characteristics

PARAMETER	SYMBOL		VALUE	UNIT
Thermal resistance from junction to case	Rth(j-c)	Max	10	°C/W
Junction to ambient (DC)	Rth(j-a)	Тур	50	C/VV
Maximum lead temperature for soldering purposes (1/8" form case for 10 seconds)	TL	Max	260	°C

Static Characteristics

PARAMETER	SYMBOL	MIN.	TYP.	MAX.	UNIT	
Threshold Voltage (Tj = 150°C)	V _{to}	į	-	0.95	V	
Dynamic resistors (Tj = 150°C)	R _d			17	mΩ	
Peak repetitive forward or reverse blocking current	Tj = 25°C	I _{DRM}			5	uA
(V _{AK} = rated V _{DRM} and V _{RRM} , gate open)	Tj = 125°C	I _{RRM}		-	0.5	mA

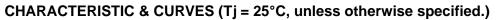
ON Characteristics

PARAMETER	SYMBOL	DT20T35	DT20T50		UNIT
Peak forward on-state voltage (I _{TM} = 20 A @ Tj = 25°C)	V _{ТМ}	1.7		Max	V
$V_{D}=V_{DRM}$, $R_{L}=100\Omega$, $T_{j}=150^{\circ}C$	V_{GD}	0.4		Min	V
Gate trigger current (V_{AK} = 12V, R_L =100 Ω)	IGT1 IGT2 IGT3	35 35 35	50 50 50	Max	mA
Gate trigger voltage (V _{AK} = 12V, R _L =100Ω)	V _{GT1} V _{GT2} V _{GT3}	1	1	Max	V
Holding current (VAK = 12V, R _L =100Ω)	I _{Н1} Iнз	35	50	Max	mA
Latching current (V_{AK} = 12V, R_L =100 Ω)	I _{L1} I _{L2} I _{L3}	50 80 50	50 80 50	Max	mA

Dynamic Characteristics

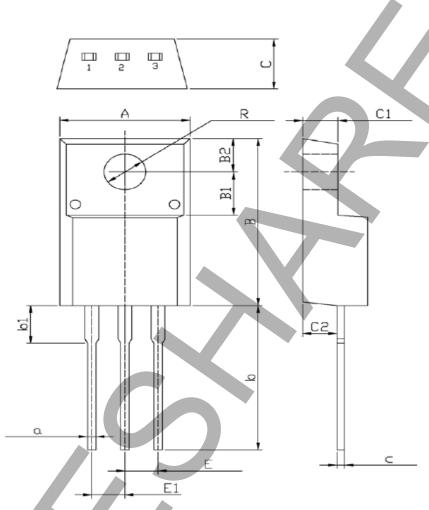
PARAMETER	SYMBOL	MIN.	TYP.	MAX.	UNIT
Critical rate of rise of off-stage voltage (VAK = 67% rated VDRM , Tj = 125°C, gate open)	dv/dt	-		2000	V/us
Critical rate of rise of on-state current, (VDRM=maximum VDRM ,Tj = 125°C)	di/dt(s)			70	A/us

http://www.doeshare.net Page 2 of 8



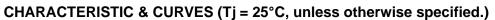


TO-220F Plastic Package



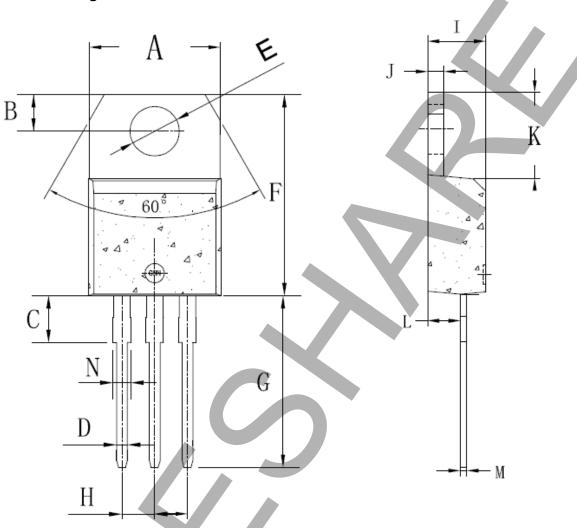
DIM	Millin	neters	DIM	Millin	neters	DIM	Millimeters	
DIIVI	Min	Max	DIN	Min	Max	DIIVI	Min	Max
Α	9.7	10.3	Ш	2.29	2.79	b	12.5	13.5
В	14.7	15.3	E1	2.29	2.79	b1	2.9	3.9
С	4.3	4.7	B1	3.8	4.0	а	0.55	0.75
C1	2.5	2.9	B2	2.9	3.1	С	0.5	0.7
C2	2.5	2.7	R	3.0	3.4			

http://www.doeshare.net Page 3 of 8





ITO-220 Plastic Package



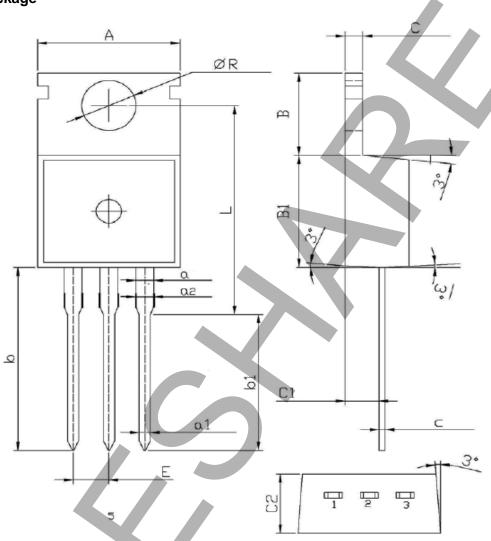
DIM	Millin	neters	DIM	Millim	neters	DIM	Millimeters	
DIIVI	Min	Max	DIM	Min	Max	DIIVI	Min	Max
Α	9.8	10.4	E	3.75	3.95	I	4.38	4.61
В	2.65	3.1	F	14.8	16.1	J	1.15	1.36
С	2.8	4.2	G	13.05	13.6	K	5.85	6.82
D	0.7	0.92	Н	2.4	2.7	L	2.35	2.75
M	0.35	0.65	N	1.18	1.42			

http://www.doeshare.net Page 4 of 8

CHARACTERISTIC & CURVES (Tj = 25°C, unless otherwise specified.)

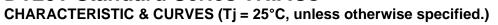


TO-220 Plastic Package



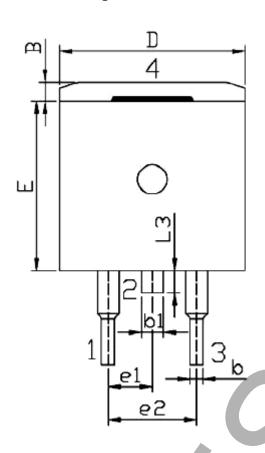
DIM	Millim	eters	DIM	Millimeters DIM		DIM	Millimeters	
DIN	Min	Max	DIIVI	Min	Max	DIIVI	Min	Max
Α	9.7	10.4	а	1.22	1.32	a2	1.18	1.45
В	6.13	6.82	a1	0.7	0.92	C2	4.3	4.71
С	1.2	1.42	b1	9.6	10.6	E	2.34	2.74
B1	9.0	9.4	С	0.38	0.65	R	3.55	3.78
b	12.6	13.6	C1	2.2	2.75	L	15.7	16.14

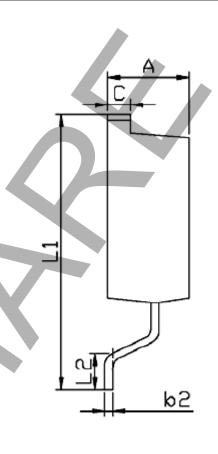
http://www.doeshare.net Page 5 of 8





D2PAK Plastic Package





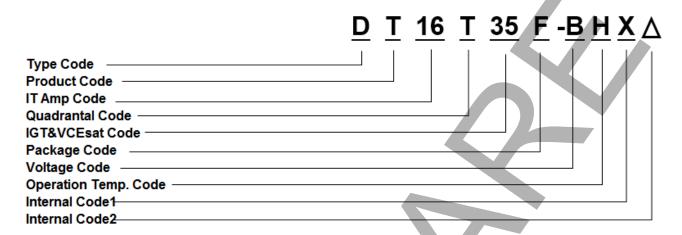
Symbol	Dimensions In	Millimeters	Symbol Symbol	Dimensions In Millimeters		
Зушоот	Min Max Symbo.		Зуш 001	Min	Max	
A	4.30	4.70	E	9.00	9. 40	
В	1.00	1. 40	e1	2.34	2.74	
b	0.70	0.90	e2	4.88	5. 28	
b 1	1.15	1.35	L1	15. 00	16.00	
b2	0. 40	0.60	L2	2.24	2.84	
С	1.20	1. 40	L3	1.20	1.60	
D	9. 80	10.20				

http://www.doeshare.net Page 6 of 8

CHARACTERISTIC & CURVES (Tj = 25°C, unless otherwise specified.)



Ordering information scheme



Type Code: Doeshare Standar products

Product Code: T for Triac series
IT Amp Code: 16 for 16A, 1 for 1A
Quadrantal Code: T for 3Q, F for 4Q

IGT&VCEsat Code: 35 means lgt 35mA, 5 means lgt 5mA

Package Code: A=>TO-92, C=>TO-126, D=> DPAK, E=>D2PAK, F=> TO-220F, G=>SOT-223

M=>ITO-3P, P=>TO-3P, T=> TO-220, Y=>TO251

Voltage Code: A=> 600V, B=> 800V, C=> 1000V

Operation Temp Code: None=>125°C, H=>150°C

http://www.doeshare.net Page 7 of 8

CHARACTERISTIC & CURVES (Tj = 25°C, unless otherwise specified.)



Important Notice and Disclaimer

DOESHARE has used reasonable care in preparing the information included in this document, but DOESHARE does not warrant that such information is error free. DOESHARE assumes no liability whatsoever for any damages incurred by you resulting from errors in or omissions from the information included herein.

DOESHARE no warranty, representation or guarantee regarding the documents, circuits and products specification, DOESHARE reservation rights to make changes for any documents, products, circuits and specifications at any time without notice.

Purchasers are solely responsible for the choice, selection and use of the DOESHARE products and services described herein, and DOESHARE assumes no liability whatsoever relating to the choice, selection or use of the products and services described herein.

No license, express or implied, by implication or otherwise under any intellectual property rights of DOESHARE.

Resale of DOESHARE products with provisions different from the statements and/or technical features set forth in this document shall immediately void any warranty granted by DOESHARE for the DOESHARE product or service described herein and shall not create or extend in any manner whatsoever, any liability of DOESHARE.

http://www.doeshare.net Page 8 of 8